

DISTANCE SELECTION





О —

Quick Code



DISTANCE SELECTION



IN-TOUCH PATENTED TECHNOLOGY



WALLPAPER GRAPHIC SYSTEM



LED LIT CUP AREA*



JUG FACILITY



COFFEE SHOP DRINK RANGE



I-DETECT GUARANTEED VEND SYSTEM



ENERGY SAVING MODE



QUICK CODE FACILITY



MILK MICROFOAM



10" OR 15" MEDIA SCREEN OPTION*



Why Select Coffetek?

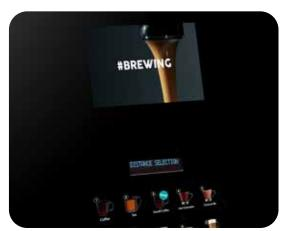


Coffetek has more than 30 years experience in the design and manufacture of beverage dispense systems. Our products have been successfully exported throughout Europe and as far afield as the Far East and Australasia. In the UK we have built an enviable reputation for equipment simplicity and reliability achieved through exploiting our experience in product design and innovation. Coffetek is a member of the Azkoyen Group of companies, with origins dating back to 1945 Azkoyen specialise in the design and manufacture of a complete range of merchandising systems. With this combined expertise & resource we are able to offer one of the most comprehensive refreshment solutions in the world.











Neo Hot Beverage Machine

Neo from Coffetek brings the coffee shop directly to you, serving a delicious range of high quality hot & cold* beverages. Finished in smoked glass, the angular design provides a stunning look which will compliment any environment.

The varied menu includes continental coffee blends directly from the bean, fresh leaf teas, the finest freeze dried coffees and indulgent hot chocolate drinks. Using the intuitive selection system the consumer can fully customise the drink, altering the amount of milk / sugar and varying the strength of tea or coffee.

The wallpaper graphic system with LED backlighting allows the machine to be transformed for different environments. There are four standard wallpapers to choose – Coffee Coffee, Warm Espresso, Cool Mono or Iconic. The panel can also be customised.

NEO is available in different specifications: Instant, SFB, DFB, TFB, Espresso and Espresso Barista.

There are two media screen options: 10" or 15" to provide an alternative to the wallpaper graphic; this enhances the consumer experience with video & image display (update content via USB). Our newly patented Distance Selection Technology enhances the user experience allowing the user to safely select their product at a distance of up to 2cm (3/4 inch) from the surface of the machine, even wearing gloves and without the use of any further tool. It provides security and confidence to the user/location to use vending machines, and it adds a sophistication and fun touch to the selection.

The consumer experience is further enhanced with a large open serving area which is LED backlit*, displaying the drink when it is prepared.

*cost option





- Easybrew® technology providing perfect coffee and fresh leaf tea
- Wallpaper graphic system transform NEO with a range of wallpapers to compliment any environment
- I-Detect system The I-Detect system ensures that a cup is dispensed every time or your money back! I-Detect also allows you to place your own cup which is automatically detected
- Large open LED lit* serving area Enhances the user experience providing full view of your perfect beverage with LED lighting
- Jug facility Provides freshly prepared coffee and tea for those all-important meetings
- Cup choice Neo is available to dispense different cup types and sizes, plastic, paper and even 12oz take away style paper cups
- Payment solutions Neo is equipped to support various payment technologies including coins and cashless
- Milk Microfoam Improved milk microfoam gives the perfect appearance and foamy 'mouth feel'
- * cost option

Neo Environmental Benefits

The Neo beverage machine incorporates the most advanced energy saving mode available, saving up to 30% in energy consumption.

Most systems rely on the machine having a specific time period set to enter a shutdown or economy mode. The Neo has inbuilt learning technology which monitors usage and automatically alters the shutdown or economy mode time periods.

Energy Learn® Uses the selection system to detect usage

Energy I-Detect® An advanced movement sensor detects a user on approach to the machine



- First machine manufacturer to have machine independently tested to the EVA-EMP standard;
 - Consumes just 86 watt hours / hr
- 90% of the Neo hot beverage machine is recyclable at the end of life
- Paperless brewing system, no paper waste
- Cup sensor allows use of own cup reducing plastic and paper cup usage

Neo Snack & Drinks Machines



Shown in Neo ebony gloss finish

Palma H

Available in the four configurations detailed below the Palma H has a specification to suit all requirements.

Supplied in a dual zone format the Palma H is able to dispense cold drinks as well as a range of sandwich and food products*.

Palma B

Offering complete flexibility the Palma B can dispense chilled cans and bottles at the single press of a button.

LED LIGHTING



I-DETECT GUARANTEED VEND




INOX PRICING SYSTEM




GLO SHELF DIVIDERS




Palma H70ST




Palma H70DT




Palma H87ST



Palma H87DT



Palma B6G



Bottle configurations also available

*special configurations available on request

GREEN CREDENTIALS

- LED low energy lighting
- Super insulation properties

CONFIGURATIONS

SFBT	Instant	DFB	TFB	BTC	ESP	BARISTA		SFBT	Instant	DFB
							HOT			
				~	~	~	Caffe Mocha - Bean To Cup			
		~	~				Chocolate	~	~	~
			V				Chocomilk	~	~	~
~		~	~	~	V	~	Espresschoc - Instant	~	~	☆
		~	~	~	~	~	Espresschoc - Ground Coffee 1			~
		OR	OR	OR	OR	OR	Espresschoc - Bean To Cup			
~	~	~	V	~	~	~	Hot Water	~	~	~
~	~						Cup Only	☆	☆	☆
~	V						CHILLED STILL			
	~							_		_
~	~	☆	☆	☆	☆	☆		-	-	$\overline{}$
		~	~				_ 	-		-
				~	~	~	Syrup 2 Still			
~	~	☆	☆	☆	~	~	CHILLED CARBONATED			
		~	~				Carbonated Water	A	A	A
		☆	~				Syrup 1 Carbonated	A	A	A
				~	~	~	Syrup 2 Carbonated	A	A	_
~	~	☆	☆	☆	☆	☆				Deca
		~	~				KEY			optio
				~	V	~	☆ An alternative drink selection			men
~	~	☆	☆	☆	☆	☆				Deca
		V	V				_ / Additional coast opt			Deca
	V V V V V V V V V V V V V V V V V V V		マ マ マ マ マ マ マ マ マ マ マ マ マ マ マ マ マ マ マ	マ マ マ マ マ マ マ マ マ マ マ マ マ マ マ マ マ マ マ	マ マ マ マ マ マ マ マ マ マ マ マ マ マ マ マ マ マ マ	マ マ マ マ マ マ マ マ マ マ マ マ マ マ マ マ マ マ マ	マ マ マ マ マ マ マ マ マ マ マ マ マ マ マ マ マ マ マ	HOT Caffe Mocha - Bean To Cup Chocolate Chocomilk Espresschoc - Instant Espresschoc - Ground Coffee 1 Espresschoc - Bean To Cup Hot Water Cup Only CHILLED STILL Chilled Water Syrup 1 Still Syrup 2 Still CHILLED CARBONATED Carbonated Water Syrup 1 Carbonated Water Syrup 1 Carbonated Syrup 2 Carbonated Water Syrup 1 Carbonated Water Syrup 2 Carbonated Water Syrup 1 Carbonated Water Syrup 1 Carbonated Water Syrup 2 Carbonated Water Syrup 2 Carbonated Water Syrup 2 Carbonated Water Syrup 2 Carbonated Water Syrup 1 Carbonated Water Syrup 2 Carbonated	HOT Caffe Mocha - Bean To Cup Chocolate グ Chocomilk グ グ グ グ グ グ グ グ グ グ グ グ グ グ グ グ グ グ グ	HOT Caffe Mocha - Bean To Cup Chocolate V V V Chocomilk V V V V Espresschoc - Instant V V V V V V V Espresschoc - Ground Coffee 1 Espresschoc - Bean To Cup Hot Water V V V V V V V V V Cup Only V V V V V V V V V Cup Only V V V V V V V V V V Chilled Water V V V V V V V V V V Chilled Water Syrup 1 Still Syrup 2 Still A A Syrup 2 Carbonated Water Syrup 1 Carbonated Water Syrup 1 Carbonated Water A A Syrup 2 Carbonated A A A KEY A An alternative drink selection Additional coast option

Decaff Drinks – Selecting this option will take you to the Decaff menu offering Decaff Coffee and Decaff specialty drinks.

ESP

☆

 \blacktriangle

BTC

☆

TFB

☆

BARISTA

Dimensions								
Model	Neo	Palma H70	Palma H87	Palma B6G				
Height (mm)	1830	1830	1830	1830				
Depth (mm)	710	865	875	901				
Width (mm)	698	723	888	980				
Weight (Kg)	140	270	340	354				
Energy Efficiency	î F	î F	â F	ê E				
Electrical	Voltage – 230Vac, 13A Single Phase • Frequency – 50Hz							
Water	Pressure - min .1 MPa (1 Bar) max, .8 MPa (8 Bar) • Supply - 15mm mains supply from rising main terminating in stop cock • Filtration - Industry standard - taste, odour & scale reduction**							
Capacity								
Cups	550							
Selection\ Capacity		ST Snack 12\120, Confectionery 12\180 Total 24\300 DT Snack 6\60, Confectionery 12\180 Gan 6\30, Bottle 6\30 - Total 30\300	ST Snack 12\120, Confectionery 24\360 Total 36\480 DT Snack 8\80, Confectionery 16\240 Gan 8\40, Bottle 8\40 - Total 40\400	6 selections - 6 with maximum of 108 cans per selection or 54 bottles				
Other								
Payment system	MDB - industry standard cash & cashless systems, Euro ready. Coffetek recommend and supply the Coges range of payment solutions**							

**Cost Option

Canister Instant Coffee		Fresh Coffee		Coffee Beans		Leaf Tea		Milk Powder		
Capacities	Capacity(g)	Cups	Capacity(g)	Cups	Capacity(g)	Cups	Capacity(g)	Cups	Capacity(g)	Cups
Neo SFBT	1000	625					1800	720	5300	1325
Neo Instant	1000	625							5300	1325
Neo DFB			1400	175			1800	720	2700	675
Neo TFB			1400	175			1800	720	2700	675
Neo Espresso					1880	235	1800	720	2700	675
Neo Esp. Barista					1880	134	1800	720	2700	675
	Milk Granules		Chocolate		Sugar		Soup			
	Capacity(g)	Cups	Capacity(g)	Cups	Capacity(g)	Cups	Capacity(g)	Cups		
Neo SFBT	2500	625	5300	265	3500	583	2250	188		
Neo Instant	1300	325	5300	135	3500	583	2250	188		
Neo DFB	1300	325	2700	135	3500	583	2250	188		
Neo TFB	1300	325	2700	135	3500	583	2250	188		
Neo Espresso	2700	675	2700	135	3500	583	2250	187		
Neo Esp. Barista	2700	675	2700	135	3500	583	2250	187		

Coffetek pursues a policy of continuing improvement in design and performance of its products. The right is therefore reserved to vary specifications without notice. Colour reproduction is as accurate as possible within the limitations of the printing process.





Coffee & Vending Systems Division .



AZKOYEN

